

RESULTS PRESENTATION

4Q 2023



KEY HIGHLIGHTS LIQUIDITY AND SOLVENCY **PROFITABILITY AND BUSINESS MODEL SUSTAINABILITY CONCLUSIONS ASSET QUALITY**

Key Highlights



Recurring income from the banking business plays a key role	Net Interest Income	1,064 Mn	+51.3% y-o-y
	Gross Income	1,331 Mn	+24.4% y-o-y
	Net Profit	127 Mn	+67.6% у-о-у
Improvement in loan portfolio quality and upgrade of the Group's rating to	Performing loans	36,982 Mn	+1.2% y-o-y
	Non-performing total risks	784 M n	-23.1% y-o-y
investment grade by DBRS	NPL ratio	2.0%	-0.6 р.р. у-о-у
	Foreclosed Assets (net)	325 Mn	-46.5% y-o-y
Solid capital position and compliance	Capital ratio (Phased in)	16.0%	+0.1 p.p. y-o-y
with final MREL requirement	MREL (the final requirement of 22.75% set for 01/01/25 is exceeded.)	23.0%	+2.6 р.р. у-о-у
Comfortable liquidity level	Available liquidity	15,956 Mn	26.5% o/total assets
	LCR	197.3%	48.5% p.p. y-o-y
	Customer funds under management	51,725 Mn	+10.8% y-o-y

Profitability and business model



Results

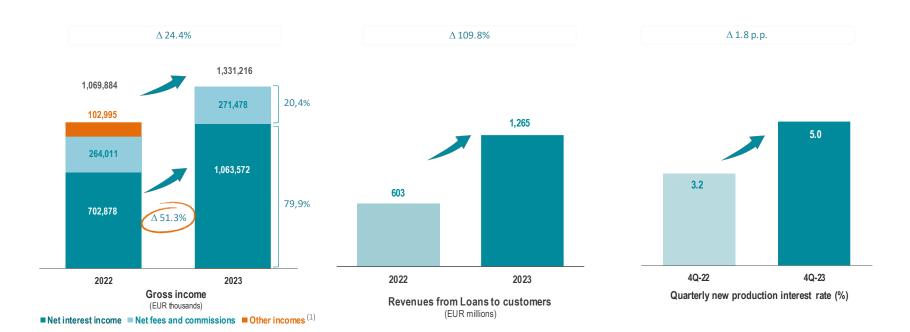
	31/12/2023 o/ AT	o/ ATA	31/12/2022	o/ ATA	Ү-о-у		
(EUR thousands)	31/12/2023	0/ ATA	31/12/2022	0/ ATA	Abs.	%	
NET INTEREST INCOME	1,063,572	1.72%	702,878	1.15%	360,693	51.3%	
Net fees and commissions + exchange differences, net	272,638	0.44%	270,477	0.43%	2,160	0.8%	
Gains (losses) on financial transactions	(1,738)	-	101,919	0.17%	(103,658)	(101.7%)	
Dividend income	4,724	0.01%	3,778	0.01%	945	25.0%	
Income from equity-accounted method	45,423	0.07%	42,929	0.07%	2,494	5.8%	
Other operating incomes/expenses	(53,402)	(0.09%)	(52,098)	(0.09%)	(1,303)	2.5%	
GROSS INCOME	1,331,216	2.16%	1,069,884	1.75%	261,332	24.4%	
Operating expenses	(652,452)	(1.06%)	(602,705)	(0.98%)	(49,747)	8.3%	
Personnel expenses	(370,046)	(0.60%)	(349,123)	(0.57%)	(20,923)	6.0%	
Other administrative expenses	(207,890)	(0.34%)	(182,714)	(0.30%)	(25,176)	13.8%	
Depreciation and amortisation	(74,516)	(0.12%)	(70,869)	(0.12%)	(3,647)	5.1%	
PRE-PROVISION PROFIT	678,764	1.10%	467,179	0.76%	211,585	45.3%	
Impairment losses	(409,918)	(0.66%)	(323,317)	(0.53%)	(86,601)	26.8%	
Net provisions + Other losses / gains	(126,530)	(0.21%)	(74,901)	(0.12%)	(51,629)	68.9%	
PROFIT BEFORE TAX	142,316	0.23%	68,960	0.11%	73,355	106.4%	
Tax	(15,368)	(0.02%)	6,777	0.01%	(22,145)	(326.8%)	
CONSOLIDATED NET PROFIT	126,947	0.21%	75,737	0.12%	51,210	67.6%	
Cost-income ratio (%)	49.01%		56.33%		(7.32)		
ROE (%)	3.26%		2.05%		1.21		
ROA (%)	0.21%		0.12%		0.08		

Note: 2022 Financial Statements have been restated due to the application of IFRS 17 to the Associated Entities, Cajamar Vida S.A. de Seguros y Reaseguros and Cajamar Seguros Generales S.A. 2023 figures already include this impact.



Gross Margin grew by 24.4% year-on-year thanks to recurring revenues, without ROF contribution

The increase in interest rates led to a year-on-year increase in net interest income of 51.3%

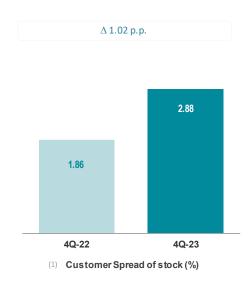


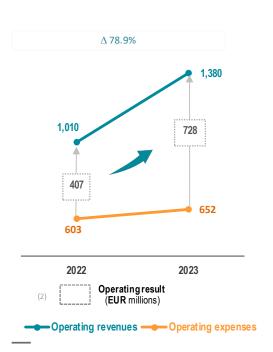
⁽¹⁾ For presentation purposes, -3,834 miles thousand euros of other income in 2023 (-0.3%) is not included.

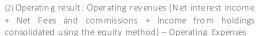


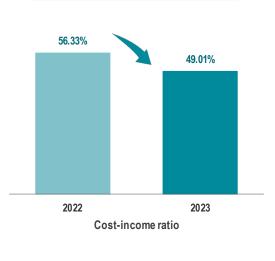
Increased profitability and improved efficiency

Increase in customer margin (1.02 p.p.), operating income (79%) and efficiency (49%)









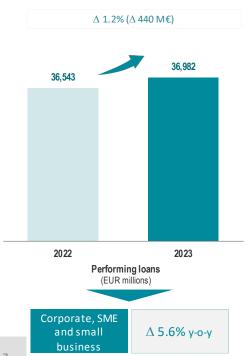
∇ 7.3 p.p.

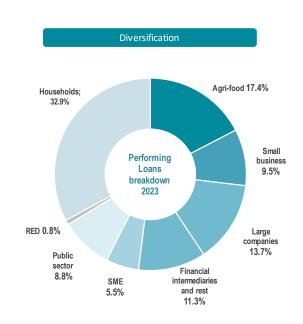
⁽¹⁾ Customer spread: the difference between the average quarterly rate of the loan portfolio and retail funds.

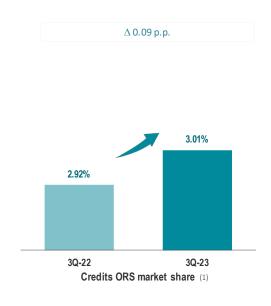
The group has activated cost management measures, among others the group has agreed on a voluntary early retirement plan in 2023.



Increasing the domestic market share of loans, maintaining a broadly diversified portfolio





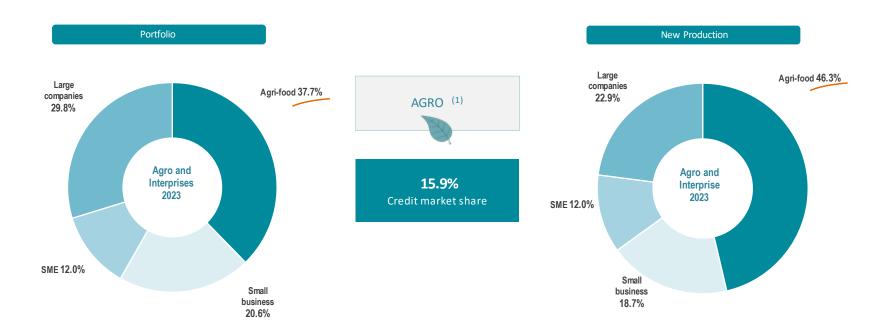


¹⁾ Market share as of 30/09/2023, latest available published data.



The Group is a clear reference in the Agri-food sector with a market share of 15.9%

The Agri-Food sector is a preferential segment in our strategy for business activity financing

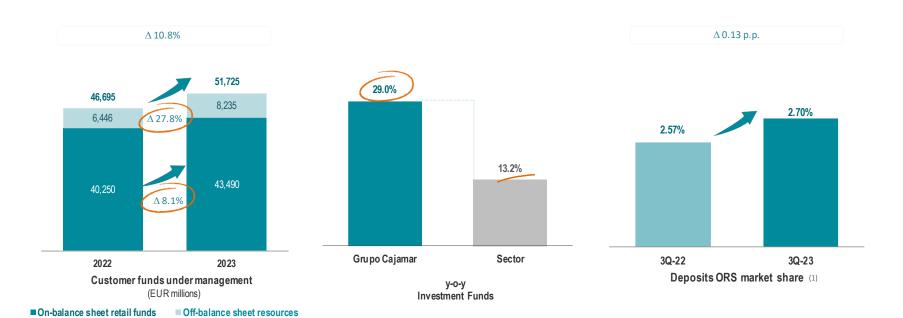


⁽¹⁾ Market share as of 30/09/2023, latest available published data.



National leader in 2023 in growth of on-balance sheet retail funds and off-balance sheet resources (a)

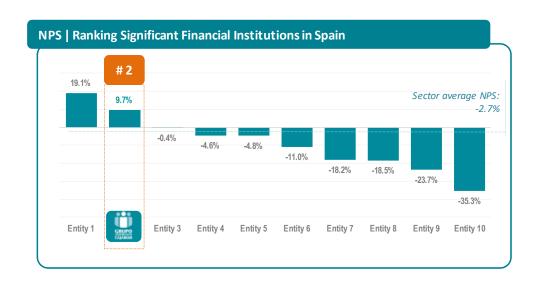
Investment funds increased 29.0%, above the sector average



⁽a) Source: 3Q-23 data from quarterly reporting of significant domestic entities.



Grupo Cooperativo Cajamar is the second highest rated financial institution in terms of customer satisfaction among the most important in the sector



NPS = % Promoters - % Detractors

Net Promoter Score (NPS) is and index measuring the willingness of customers to recommend the company on a scale of 0 to 10. Promoters (score of 9 and 10) and Detractors (score between 0 and 6).

Sector Average calculated with the 14 main entities.



Grupo Cooperativo Cajamar is the only Spanish cooperative group supervised by the ECB












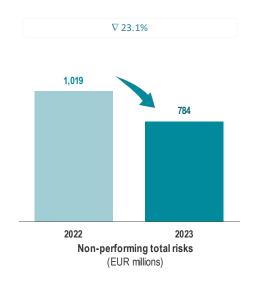
Clear commitment with the Group's digitalization

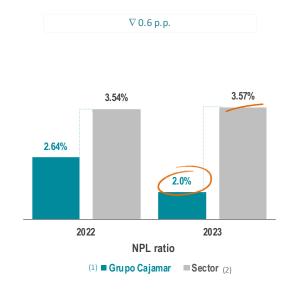




Consolidation of credit quality, reinforcing its position as one of the significant entities with the lowest NPL ratio.

The NPL ratio improved to 2.0%, better than the sector average, once the balance sheet clean-up process of recent years has been completed in 2023







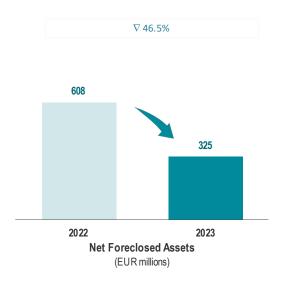
⁽¹⁾ Cajamar Group data at December 2023

⁽²⁾ Source: Bank of Spain, sector data November 2023

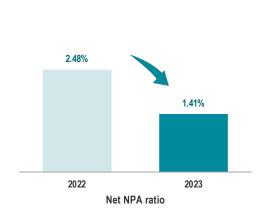


Net foreclosed assets down 46.5% year-on-year to ordinary levels

Significant improvement in the foreclosed asset ratio (up to 0.85%) and the NPA ratio (up to 1.41%)







∇ 1.07 p.p.



Strong liquidity position, with stable, large and growing retail deposit base

Diversification of wholesale funding, with no dependence on ECB funding

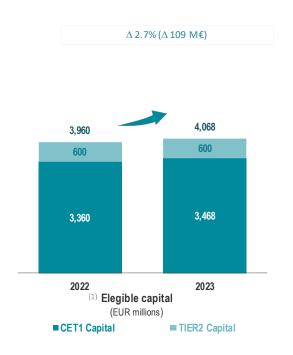


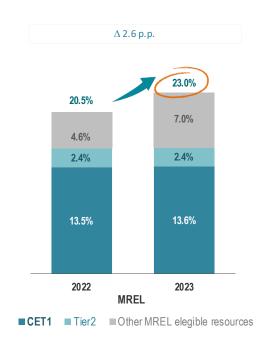
Liquidity and solvency



Compliance with MREL final requirements, with a capital ratio of 16.0%

2.7% increase in eligible capital and first issue of Green Bonds, having completed in 4Q a new issue in the Senior Preferred market (650 M €)








for January 1, 2025



Compliance with regulatory capital requirements

Phased In Solvency (1): 16.0% **CET1** ratio: 13.6% T2 ratio: 2.4% Leverage ratio: 5.9%





Cooperative banking model: people-ideas-places







- First issue of green bonds for 650 Mn within the framework of sustainable bonds that will allow financing projects that enable the decarbonization of the economy.
- Recognition by CDP as a leading company for its corporate transparency and climate change performance with an "A" (leadership) rating.
- Adherence to the Spanish Business and Biodiversity Initiative (IEEB) by signing the Pact for Biodiversity and Natural Capital.
- Reforestation project Mar de Oxígeno, for the promotion of biodiversity with the aim of recovering the tree cover of 27.54 ha.

Social

- First issue of social bonds for 500 Mn within the framework of sustainable bonds that will allow financing social economy companies and projects for economic and social development.
- Grupo Cajamar is firmly committed to promoting financial education through the financial education program 'Finances that make you grow', currently in its VIII edition.
- Adherence to the extension of the current Code of Good Practices as well as the new Code of Good Practices on mortgage loans.
- The **Solidarity Team** made up of employee volunteers has raised 36,225€ in 2023 for various projects.



Gobernanza

- Adherence to the Net Zero Banking Alliance Initiative, within the framework of the United Nations Environment Program Finance Initiative (UNEP FI).
- ESG criteria in the risk analysis of credit operations for those proposals for amounts over 3 million euros. In addition, indicators associated with biodiversity and the forestry sector have been included.
- Sustainability analysis and evaluation as part of the supplier approval process in accordance with ESG best practices.
- ESG programs, providing staff with training to ensure better support for clients/partners in the ecological transition process.







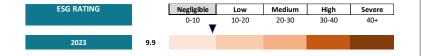
Sustainability



Rating ESG Risk

Recognition of the Group's ESG risk management by the rating agency Sustainalytics

- Since November, Grupo Cajamar has renewed its ESG rating as "Negligible Risk", demonstrating the consistency and strength of its ESG risk management.
- It confirms that the Group's sustainability practices and policies are above the average of the entities evaluated.



NET-ZERO strategy

Group objectives for a sustainable, socially sustainable, social and responsible banking

- The Group sets intermediate climate targets to help achieve climate neutrality, focusing its efforts on reducing emissions from both its operational footprint and its financed footprint.
- By joining the NZBA, the Group has initially identified three material sectors: oil and gas, steel and energy.

Portfolio sector	Emissions scope	Metrics	Reference scenario	Base year	Base year metrics	Target year	% reduction 2022-2030
Energy	1+2	KgCO₂eq/MWh	IEA Net Zero 2050	2022	111.1 KgCO ₂ eq/MWh	2030	38%
Oil and gas	1+2+3	KgCO₂eq/GJ	IEA Net Zero 2050	2022	75,0 KgCO ₂ eq/GJ	2030	19%
Steel	1+2	KgCO₂eq/t-Steel	IEA Net Zero 2050	2022	1,055.1 KgCO ₂ eq/t-Steel	2030	11%

Sustainability



Cajamar Innova




«Europa Se Siente» 2023 y «Estrela de Ouro» awards

- High Technology Business Incubator Project specialized in Technological Innovation and Sustainable Water Management started in 2018 with a total budget of €3,2 M co-financed by ERDF Funds at 80%. At the close of the project, 96% of the initial budget had been executed.
- All the indicators required by the ERDF funds set as project objectives have been met.
- More than 171 companies have been supported and more than 150 new jobs have been generated.
- Award for the best initiative in the "competitive" category of the 'Europa Se Siente' 2023 Awards organized by the Directorate General for European Funds (DGFE).
- "Estrella de Oro" special award for the best Spanish project co-financed with European funds.

Map of the Agrotech sector of "El Referente"

 20 of the companies under the umbrella of Cajamar Innova have been recognized among the 200 most outstanding companies in the Agrotech ecosystem in Spain, Portugal and Latam in 2023 by the newspaper "El Referente".



Conclusions





Profitability and business model

- ✓ Recurring revenues boosted the income statement with Gross Margin growth of 24.4%
- ✓ Improved margins on new production increased **net interest income by 51.3%** year on year
- ✓ Retail funds grew by 10.8%, strengthening the business gap and funding capacity.
- ✓ Grupo Cajamar is among the top financial institutions with the highest customer satisfaction ratings.



Assets quality

- ✓ The growth of performing loans and receivables continued, with a reduction in non-performing loans of 23.1% and a decrease in the NPL ratio to 2.0%, better than the average for the sector.
- ✓ Net foreclosed assets fell 46.5% year-on-year, reaching ordinary levels. In 2023, the process of cleaning up the balance sheet of the last few years in terms of Non Performing Assets was completed.
- ✓ DBRS upgrades Grupo Cajamar's rating to investment grade. The agency values for its rating the positive evolution of the capital as well as the progressive reduction in Irregular Assets in recent years, thus significantly improving the quality of the assets.



Liquidity and solvency

- ✓ Capital ratio of 16.0%, which includes a comfortable buffer over regulatory requirements and with showing a solid growth year-on-year
- ✓ MREL improved to 23.0%, exceeding the 22.75% requirement set for 1/01/25 (first green bond issue for €650 million).
- Comfortable liquidity levels thanks to retail funds and access to the wholesale market.



Sustainability

- ✓ Cajamar Innova has been awarded as the best Spanish project co-financed with European Funds in 2023.
- ✓ Grupo Cajamar renews its ESG rating as "Negligible Risk", demonstrating the consistency and soundness of its ESG Risk.

Disclaimer



This presentation (the "Presentation") has been prepared by and is the sole responsibility of Grupo Cooperativo Cajamar.

The information contained in the Presentation has not been independently verified and some of the information is in summary form. No representation or warranty, express or implied, is made by Banco de Crédito Cooperativo or any of its affiliates, nor by their directors, officers, employees, representatives or agents as to, and no reliance should be placed on, the fairness, accuracy, completeness or correctness of the information or opinions expressed herein. None of Banco de Crédito Cooperativo nor any of its affiliates, nor their respective directors, officers, employees, representatives or agents shall have any liability whatsoever (in negligence or otherwise) for any direct or consequential loss, damages, costs or prejudices whatsoever arising from the use of the Presentation or its contents or otherwise arising in connection with the Presentation, save with respect to any liability for fraud, and expressly disclaim any and all liability whether direct or indirect, express or implied, ontractual, extra-contractual, statutory or otherwise, in connection with the accuracy or completeness of the information or for any of the opinions contained herein or for any errors, omissions or misstatements contained in the Presentation.

Banco de Crédito Cooperativo cautions that this Presentation may contain forward looking statements with respect macroeconomic perspectives and financial Sector. While these forward looking statements represent Grupo Cajamar judgment and future expectations, nevertheless a certain number of risks, uncertainties and other important factors could cause actual developments and results to differ materially from the expectations.

The information contained in the Presentation, including but not limited to forward-looking statements, is provided as of the date hereof and is not intended to give any assurances as to future results. No person is under any obligation to update, complete, revise or keep current the information contained in the Presentation, whether as a result of new information, future events or results or otherwise. The information contained in the Presentation may be subject to change without notice and must not be relied upon for any purpose.

This Presentation contains financial information derived from Grupo Cajamar unaudited financial statements for the fourth quarter 2023 and the fourth quarter 2022. None of this financial information has been audited by the external auditors. Financial information is presented according to GAAP as well as internal Grupo Cajamar criteria as a result of which each division reflects the true nature of its business. These criteria do not follow any particular regulation and can include forecasts and subjective valuations which could represent substantial differences should a different methodology be applied.

In addition to the financial information prepared in accordance with the International Financial Reporting Standards (IFRS), this document includes certain Alternative Performance Measures (APMs) as defined in the guidelines on Alternative Performance Measures issued by the European Securities and Markets Authority on 5 October 2015 (ESMA/2015/1415es) (the "ESMA guidelines"). This report uses certain APMs, which are performance measures that have been calculated using the financial information from Grupo Cajamar but that are not defined or detailed in the applicable financial framework and therefore have neither been audited nor are capable of being completely audited. These APMs are been used to allow for a better understanding of the company's financial performance but should be considered only as additional disclosures and in no case as a replacement of the financial information prepared under IFRS. Moreover, the way the Group defines and calculates these measures may differ to the way these are calculated by other companies, and therefore they may not be comparable. Please refer to the file called "APMs glossary" (https://www.Banco de Crédito Cooperativo.es/en/informacion-para-inversores/informacion-financiera/) for further details of the APMs used, including its definition or a reconciliation between any applicable management indicators and the financial data presented in the consolidated financial statements prepared under IFRS.

Market and competitive position data in the Presentation has generally been obtained from industry publications and surveys or studies conducted by fourth-party sources. Peer firm information presented herein has been taken from peer firm public reports, though we do not call any of them by its name. There are limitations with respect to the availability, accuracy, completeness and comparability of such data. Grupo Cajamar has not independently verified such data and can provide no assurance of its accuracy or completeness. Certain fix the Presentation regarding the market and competitive position data are based on the internal analyses of the Group, which involve certain assumptions and estimates. These internal analyses have not been verified by any independent source and there can be no assurance that the assumptions or estimates are accurate. Accordingly, undue reliance should not be placed on any of the industry, market or Grupo Cajamar competitive position data contained in the Presentation.

The distribution of this Presentation in certain jurisdictions may be restricted by law. Recipients of this Presentation should inform themselves about and observe such restrictions. Grupo Cajamar disclaims any liability for the distribution of this Presentation by any of its recipients. Grupo Cajamar can not be held responsible for the use, valuations, opinions, expectations or decisions which might be adopted by fourth parties following the publication of this Presentation. This Presentation does not constitute or form part of, and should not be construed as, (i) an offer, solicitation or invitation to subscribe for, sell or issue, underwrite or otherwise acquire any securities, nor shall it, or the fact of its communication, form the basis of, or be relied upon in connection with, or act as any inducement to enter into any contract or commitment whatsoever with respect to any securities; or (ii) any form of financial opinion, recommendation or investment advice with respect to any securities.

By receiving or accessing to this Presentation you accept and agree to be bound by the foregoing terms, conditions and restrictions.

